(AN IS/ISO 9001: 2008 & ISO 14001: 2004 CERTIFIED COMPANY)

1st May, 2017.

To

National Stock Exchange of India Limited "Exchange Plaza"
Bandra-Kurla Complex
Bandra (East)
MUMBAI - 400 051

Dear Sir,

Scrip Code: SURYALAXMI
Reg.: INVESTOR PRESENTATION

Please find enclosed the investor updates for the information to the shareholders.

This is for your information.

Thanking you,

Yours faithfully,

for SURYALAKSHMI COTTON MILLS LIIMITED

EVSV SARMA

**COMPANY SECRETARY** 







### SAFE HARBOUR

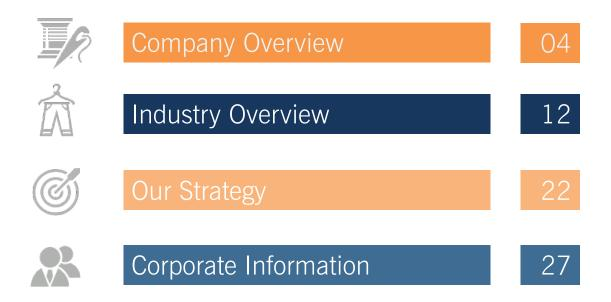
Materials and information provided in this presentation may contain 'forward-looking statements'. These statements are based on current expectations, forecasts and assumptions that are subject to risks and uncertainties which could cause actual outcomes and results to differ materially from these statements.

Risks and uncertainties include general industry and market conditions, and general domestic & international economic conditions such as interest rate and currency exchange fluctuations. Risks and uncertainties particularly apply with respect to product-related forward-looking statements. Product risks and uncertainties include, but are not limited, to technological advances and patents attained by competitors, challenges inherent in new product development, including completion of product trials; claims and concerns about product safety and efficacy; obtaining regulatory approvals; domestic and foreign apparel industry reforms; industry trends, and governmental laws and regulations affecting domestic and foreign operations.

Also, for products that are approved, there are manufacturing and marketing risks and uncertainties, which include, but are not limited, to inability to build production capacity to meet demand, unavailability of raw materials, and failure to gain market acceptance.

The Company undertakes no obligation to update or revise any forward-looking statements whether as a result of new information, future events or otherwise.

## IN THIS PRESENTATION



# COMPANY OVERVIEW





### **VERTICALLY INTEGRATED ODM\***

among the

TOP 5 PLAYERS

across the **DENIM VALUE CHAIN** 

LONG-TERM
RELATIONSHIPS
with GLOBAL & INDIAN
BRANDS

Estd. in 1962 by

Shri L N AGARWAL

to manufacture cotton

yarn

Led by
Shri L N AGARWAL
(Chairman)
Shri PARITOSH
AGARWAL
(Managing Director)

Headquartered in **SECUNDERABAD** (Telangana)

Spinning units : Amravati, Maharashtra

Amanagallu, Telangana

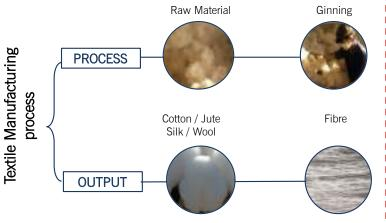
Fabric mfg.: Ramtek, Maharashtra
Power unit: Ramtek, Maharashtra
Garment mfg.: Hyderabad, Telangana

### VERTICALLY INTEGRATED MANUFACTURING

Integration to rise up the value chain

Controlling all aspects of manufacturing from yarn to finished garments

Reverse engineering for product enhancement





### STRONG PILLARS OF GROWTH

### **ALIGNING WITH BRANDS**

- ODM to key denim brands
- Partnering across
   denim yarn + cloth +
   garments
- Riding India's consumption story & supplying to international denim players

#### **VERTICAL INTEGRATION**

- Integration across the entire value chain
- Deriving quality and efficiencies from integrated operations
- Smart product mix driving higher per unit economics

### **R&D-led PREMIUM DENIMS**

- New R&D-led launches to ensure higher premium – smart denims
- R&D focus on key areas of comfort wear, lightweight wear and value addition
- Close collaboration with merchandising teams of brands

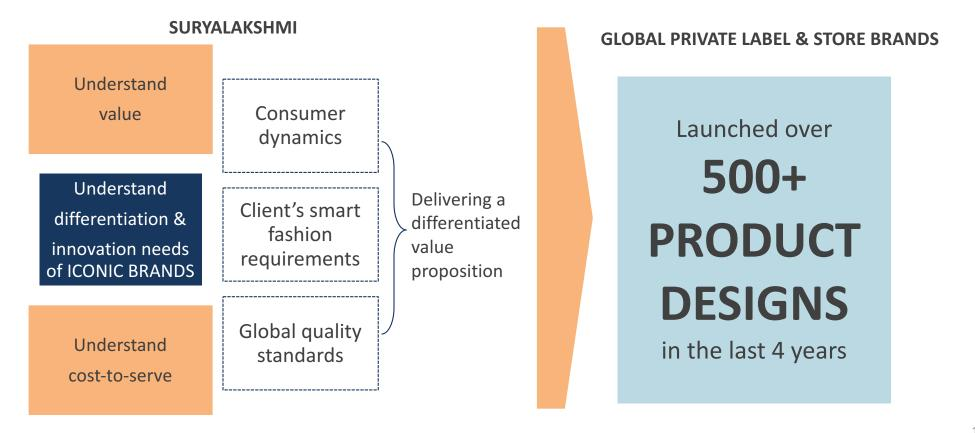
# CHARTING STRATEGIC GROWTH ALIGNED WITH MARKET DEMANDS

Rising up the value chain through backward & forward integration

Year	Milestone	Focus	Turnover in Cr.
2016	Established Fancy yarn manufacturing unit with a capacity of 25,000 spindles at Amravati, Maharasthra		760
2013	<ul> <li>Captive power plant setup in Ramtek, Maharashtra</li> <li>Catering to the captive requirements of the Company's denim division after meeting auxiliary requirements</li> </ul>	Backward and Forward Integration in	705
2010	Spinning Capacity increased to 61,008 spindles	Denim Manufacturing	
2006	<ul> <li>Forayed into new geographies – Israel, Tunisia, Russia, Columbia etc.</li> <li>Set up Denim garment manufacturing unit with capacity of 5,000 pieces/ day</li> <li>Denim plant Capacity expanded to 40 million meters p.a.</li> </ul>	Maridiaetuiliig	224
2005	<ul> <li>Denim plant capacity expanded to 30 million meters</li> <li>Demerger of company's Mahabubnagar unit and dyeing plant</li> <li>Post demerger, Spinning Capacity increased to 48,000 spindles by adding 25,000 spindles at Amanagallu, Andhra Pradesh</li> </ul>	Denim Fabric	246
1998	Denim plant capacity expanded to 20 million meters p.a.	Manufacturing	118
1997	<ul> <li>Diversified into denim manufacturing with a capacity of 10 million meters p.a.</li> <li>Set up First phase of denim project at Ramtek, Maharashtra</li> </ul>		111
1987	<ul> <li>A 100% export-oriented spinning mill set up at Andhra Pradesh</li> <li>The company exported its products to highly quality-conscious markets like Spain and Belgium and established its presence in Bangladesh and Korea</li> </ul>	Fibre	
1970	Diversification into polyester manufacturing	Production	
1962	SCML established to manufacture world-class cotton and blended yarn with a capacity of 6,000 spindles		

### A BUSINESS ALIGNED WITH BRANDS

Partnering Top 20 global fashion and retail brands as a private label outsourced manufacturing partner



CAPITAL EMPLOYED

### REVENUE ENHANCEMENT + FISCAL PRUDENCE

Healthy Y-o-Y growth on revenues and profits

- Healthy financial ratios including debt equity of 0.67
- EBITDA increased to 14.30% - an improvement of 256 basis points
- Strategic product mix for improved profitability

**GROSS SALES** 

870 cr.

760 cr.

**NET SALES** 

678 cr.

EBIDTA MARGIN

14.30%

AVG. DENIM FABRIC REALISATION (per meter)

INR. 153

### DELIVERING ROBUST PERFORMANCE ACROSS

**YARN** 

TOTAL NET SALES

273 cr.

SPINDLES CAPACITY

86,352

**COUNTRIES OF EXPORT** 

5

CAPACITY UTILIZATION

96%

**DENIM FABRIC** 

TOTAL NET SALES

419 cr.

CAPACITY P.A. IN MILLION MTR.

40

**COUNTRIES OF EXPORT** 

27+

CAPACITY UTILIZATION

95%

**GARMENTS** 

TOTAL NET SALES

68 cr.

CAPACITY PER DAY

5,000

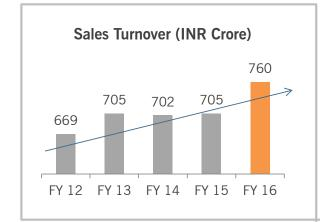
COUNTRIES OF EXPORT

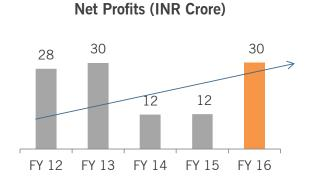
4

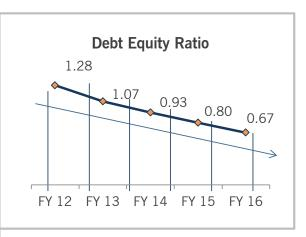
CAPACITY UTILIZATION

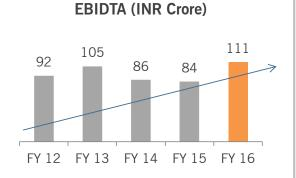
92%

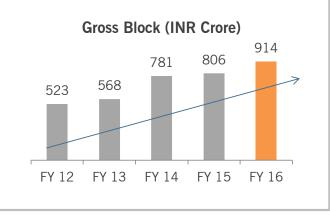
### ACHIEVING PROFITABLE GROWTH CONSISTENTLY

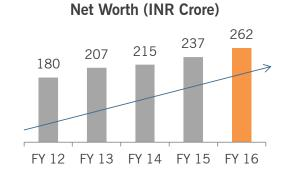












### STATE-OF-THE-ART MANUFACTURING

#### SPINNING + FABRIC MFG. + GARMENT MFG.

Spinning units > cotton, polyester, fancy, synthetic & blended yarns

Amravati, Maharashtra

25,344 spindles

Amanagallu, Telangana 61,008 spindles

 Denim fabric mfg. at Ramtek, Maharashtra 40 mn. mts. Denim Fabric

 Garment manufacturing unit at Hyderabad 5,000 Pcs./ day

### **CAPTIVE POWER PLANT**

25 MW

Thermal power plant in Ramtek, Maharashtra

European Technology

Best-in-class infrastructure

- Catering to the denim division after meeting auxiliary requirements
- Energy cost savings of \_\_\_\_%

### PRODUCT INTELLIGENCE & R&D STRENGTH

### **INVESTMENTS IN R&D & PRODUCT INTELLIGENCE**

 Collaboration with denim fashion designers from Europe to cater rapidly changing fashion requirements

Better comprehension of CUSTOMER PREFERENCES

+

LATEST INDUSTRY TRENDS



BETTER
CUSTOMER
EXPERIENCE

### **BEST IN CLASS QUALITY**

 From yarns that comprise 5% of USTER to garments with AQL 1.5% system, our quality is the hallmark of our brand.

< 5% quality rejections in garments in FY16

< 7% quality rejections in fabrics in FY16

# INDUSTRY OVERVIEW





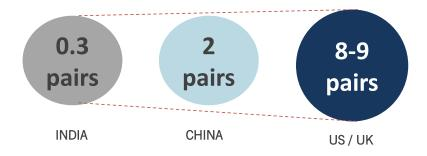
### **EVOLUTION OF DENIM IN INDIA**

#### GROWING PREFERENCE OF DENIM AS WORKWEAR

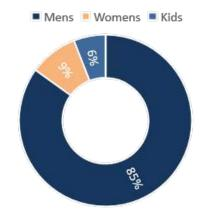


#### **GROWTH OPPORTUNITY**

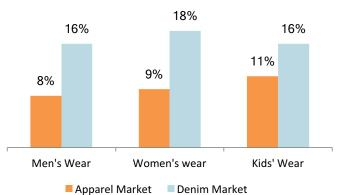
Per capita consumption



### **DENIM MARKET SPLIT**



Domestic Apparel Market v/s Denim Market Estimated CAGR - (2011-2021)\*



- Market skewed towards the men's segment
- Women's and kid's segments expected to witness very high growth rates

\*Technopak Compendium Textile Apparel

6,930

2010

54,600

2023

(P)

India Denim Market Overview# 42%

13,880

2018

(P)

29%

9.800

2012

### DENIM ECONOMY – WITNESSING EXPLOSIVE GROWTH

Global denim market

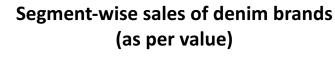
**USD 55 BILLION** 

Pairs sold annually

1.9 BILLION

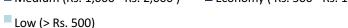
Denim appeal

YOUNG AND AFFLUENT IN INDIA, CHINA & **DEVELOPING COUNTRIES** 

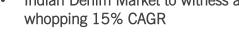






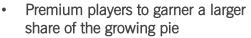






7,570

2011



### DENIM ECONOMY - GROWTH IN INDIA

Jeans category growing in India at a CAGR of 15% while the global market is growing at 3-5%

By 2023, India will be a Rs. 54,600 crore market\*.

Indian market is perennially in discount mode – **MYTH** 

×

India has around **300 full price days** 



US has only **155 full price days** 

% of products sold at full prices is much higher in India – 65%

### DENIM ECONOMY - THE EXPORT OPPORTUNITY

Global denim market
USD 64 BILLION
BY 2020

Indian manufacturing capacity p.a. to increase from

1.2 to 1.5 MTR. BILLION BY 2020

**Utilization rates** 

80-85%

Domestic consumption to export ratio set of to change from

65:35 to 55:45

India – An emerging denim export hub

The key to the future

Need for technological integration

Quality + Technology + Affordability

Product Intelligence

Capacity build-up + manufacturing quality

### DENIM ECONOMY - THE GROWTH DRIVERS

According to industry analysts, denim is the preferred segment in the Indian textile industry with potential to grow manifold

### **KEY DRIVERS**

Mid-value segment driving high growth

Consumer preference for stretch-fit

Expansion of large manufacturers

4 Emergence of new, smaller and funky designers


5 Demand for enhanced product attributes











# OUR STRATEGY





### EXPANSION STRATEGY – 2V THEORY (Vol + Value)



Yarn Spinning



Denim Manufacturing



Denim Garments Manufacturing

# COMMISSIONED NEW SPINNING UNIT (25,344 spindles) at Amravati Textile Park, Maharashtra

- Value-added fancy yarns such as ring, eli twist, slub and compact
- State-of-the-art machines
- Yarn for internal consumption + domestic demand + exports
- Tax savings and subsidies both from from Maharashtra and Central Government

Increased capacity focused on HIGH VALUE yarns to 86,352 spindles from 61,008 spindles in FY15-16

# INCREASE DENIM FABRIC SALES through VALUE-ADDS + NEW PRODUCTS

- Tap huge customer base across key markets – same customers, premium products
- Strong network of associates for US & EU markets
- Opened a market consultancy for Europe

Plans to increase capacity by 50% from 40 million mtr. to 60 million mtr.

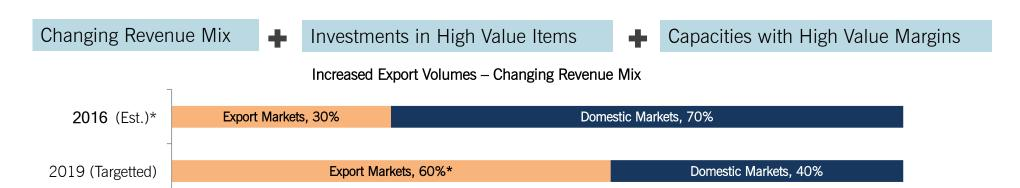
# AMALGAMATION with our 100% subsidiary Suryakiran Mills

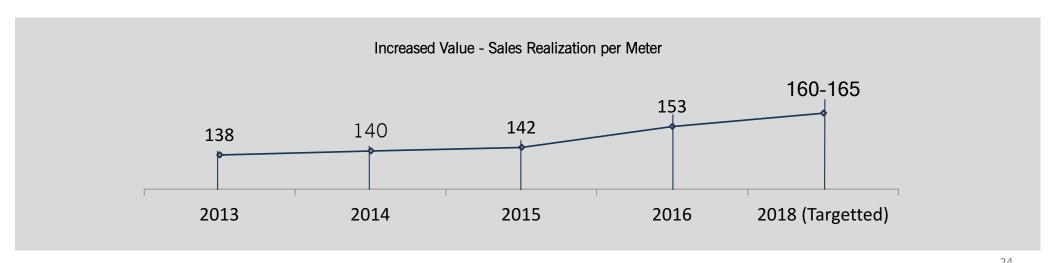
- Utilize denim fabric from Suryalakshmi plants to make denim garments
- Improve overall margins & work with premium denim brands

Plan to enhance garment production to 15,000 pieces from 5,000 pieces per day

Focus on producing high-margin products and reducing share of low-margin ones.

# EXPANSION STRATEGY – 2V THEORY (Vol + Value)





\* Direct and deemed exports

### TOP 30 KEY EXPORT MARKETS



# LEVERAGING SYNERGIES

Approaching high-growth fashion markets with value-added products

# MARKET-PRODUCT ALIGNMENT

Ensure optimum capacity utilization and enhanced margins

# GLOBAL STANDARDS

State-of-the-art infrastructure
+ skilled workforce = global
quality and environment
standards

### PARTNERING LEADING GLOBAL AND INDIAN BRANDS

#### Indian Retail Labels

Aditya Birla



Peter England



Levis India



### Retail Chain - Brands

Lifestyle





FORCA







**Pantaloons** 

Trent

**ASCOT** 





### **Global Brands**

Levis



Wrangler



VF



**DKNY** 



**JCPenney** 

JC Penney

Wal-Mart



JACK JONES

Jones



Giovanni Galli



UFO



Perry Ellis



PERRY ELLIS

Next

Marks & Spencer



C&A



George



George.

**Burtons** 



# CORPORATE INFORMATION





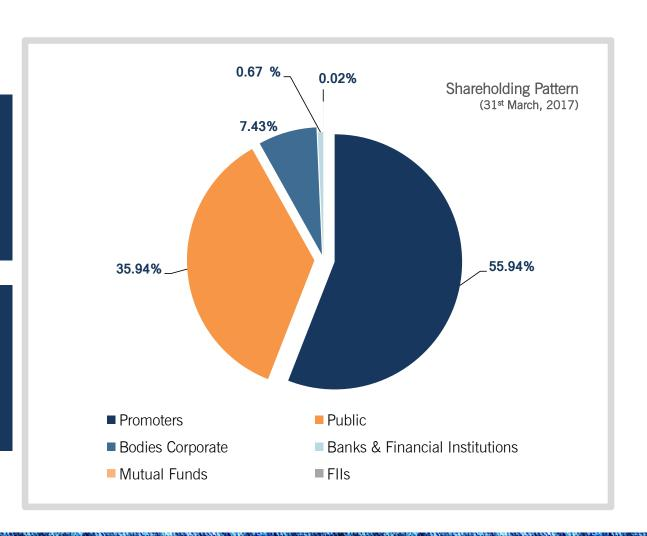
### **OUR PROMOTERS**

### Shri L N Agarwal

Chairperson
Established SCML in 1962

### Shri Paritosh Agarwal

Managing Director
Joined SCML in 1995
Graduate from University
of Nagpur



# **COMPANY FINANCIALS**

In INR Crs.

Year	2011-12	2012-13	2013-14	2014-15	2015-16	9M 2016-17
Total Revenue (INR Cr)	678	714	718	714	773	536
Total Costs (INR Cr)	586	609	632	630	663	460
EBIDTA (INR Cr)	92	105	86	84	111	77
EBIDTA margin (%)	13.60%	14.70%	12.00%	11.70%	14.30%	14.26%
Depreciation (INR Cr)	24.57	29.1	32.09	31.8	31.32	24.25
Interest (INR Cr)	29.81	33.48	36.94	33.67	34.31	26.52
PBT (INR Cr)	38.11	42.44	16.9	18.31	44.44	25.87
PBT margin (%)	5.62%	5.94%	2.37%	2.56%	5.85%	4.89%
Tax (INR Cr)	9.8	12.07	5.18	6.14	14.39	8.52
PAT (INR Cr)	28.31	30.37	11.71	12.16	30.05	17.35
PAT margin (%)	4.17%	4.26%	1.63%	1.70%	3.89%	<b>3</b> .23%

# **COMPANY FINANCIALS**

In INR Crs.

Division	Sales	EBIDTA	EBIDTA %	PBT	PBT %
			2012-13		
Denim	419	76	18.1%	39	9.3%
Spinning	296	32	10.8%	14	4.7%
Power	20	-3		-11	
			2013-14		
Denim	376	53	14.1%	20	5.3%
Spinning	303	25	8.2%	7	2.3%
Power	42	5	11.9%	-10	
Garments	49	3	6.1%	0	0.6%
			2014-15		
Denim	399	51	12.8%	21	5.3%
Spinning	278	22	7.9%	3	1.1%
Power	38	4	10.5%	-9	
Garments	59	7	11.9%	3	5.1%
			2015-16		
Denim	440	71	16.1%	42	9.5%
Spinning	314	22	6.9%	-1	
Power	48	10	21.3%	0	
Garments	68	7	10.9%	4	6.1%
			9 months 2016-17		
Denim	286	42	14.8%	20	7.0%
Spinning	281	22	7.8%	5	1.6%
Power	32	7	20.9%	0	
Garments	48	6	12.0%	2	3.2%

### MANUFACTURING RESPONSIBLY – SAFETY BEFORE PROFITABILITY

Stringent control procedures for health and safety

Near-zero accidents & environment incidents

Human rights protection policies at par with global standards

No child labour

Environmental & sustainability compliance

Best-in-class quality assurance

**EMPLOYEE STRENGTH** 

3,600

AVG. EMPLOYEE AGE

32 years

**Certifications & Qualifications** 



Supplier Ethical Data Exchange (SEDEX)



Sedex Members Ethical Trade Audit (SMETA)



Business Social Compliance Initiative (BSCI)



ISO 14001:2004 Certification



ISO 9001:2008 Certification



OEKO-TEX® Standard 100
Certification

# **HEALTH, SAFETY & ENVIRONMENT**

1 HEALTH & SAFETY

Mid-value segment driving high growth

2 NEAR-ZERO INCIDENTS

Safer workplace with nearzero safety and environment incidents 3 EMPLOYEE WELLBEING

Transport facility for all employees

4 HIGH EFFICIENCY

Efficient processes for better productivity

5 COMMUNITY DEVELOPMENT

Holistic community development initiatives for sustainability

6 WOMEN FRIENDLY

Free hostel facilities for female employees



Corporate Office:

Suryalakshmi Cotton Mills Limited.

Surya Towers, 6th Floor, 105, Sardar Patel Road, Secunderabad - 500 003, Telangana, India.

Tel No: +91 40 27819856/7

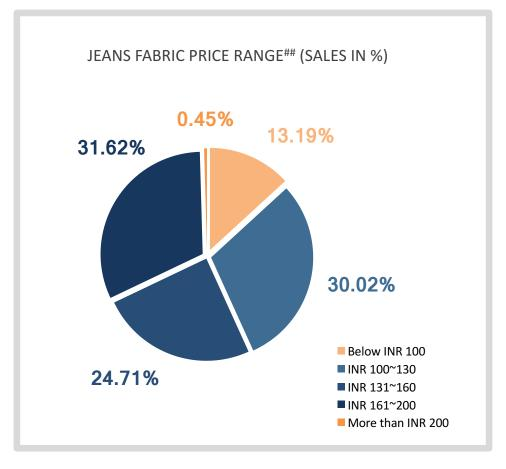
Site Address: Village Nagardhan, Tehsil Ramtek, Nagpur – 440 010 Maharashtra, India.

<u>investors@suryalakshmi.com</u> <u>www.suryalakshmi.com</u>



## **COMPETITION ANALYSIS**

Indian Peers	Installed Manufacturing Capacity (mmpa)#	Installed Capacity Utilization*	Market Share in Indian Denim Fabric Market (Estimates) #	Average Price Realization Per meter **
Arvind	110	100%	13%	INR 182
Aarvee	85	70%	9%	INR 120- 125
Nandan Denim	110	82%	10%	INR 135
SCML	40	95%	4%	INR 153



<sup>#</sup>Crisil Independent Equity Research & Industry Research

<sup>\*</sup>Money Control & Industry Research

<sup>##</sup>April 2014 - Dec. 2014

<sup>\*\*</sup> Company Reports and Market Research

### **COMPETITION ANALYSIS**

Countries	Capacity (Mtrs)	Share in World Exports Trade*	Labour Cost (US \$ / month)	Power Cost (US \$ / kwh)	Water Cost US cents / m3	Fiber Availability
China	3 billion	29%	250-275	0.15-0.16	57	Importer
Vietnam	300 million	4%	180	0.08	50-80	Importer
Bangladesh	330 million	10%	100	0.09-0.12	20.50	Importer
India	1.2 billion	5%	140-160	0.10-0.12	18	Exporter

### Advantage India

1 Raw material availability

Skilled manpower

Low cost of production

- Burgeoning middle-class with a rapidly expanding purchasing power
- Adoption of global technologies and manufacturing know-how

Adherence to global standards of safety and environment compliance

- Presence across the textile value chain (cotton production fibre production yarn manufacturing fabric manufacturing garment manufacturing)
- Investments in best-in-class infrastructure + Government support for continuous upgradation (TUF scheme)
- Evolving fashion sense and product intelligence to compete in global markets